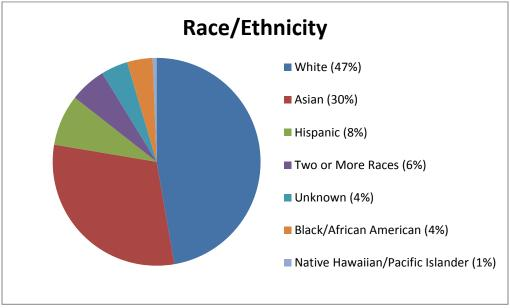
Total Number of Students: 1,485

Please note that these numbers represent students enrolled from July 1, 2018 through October 15, 2018.

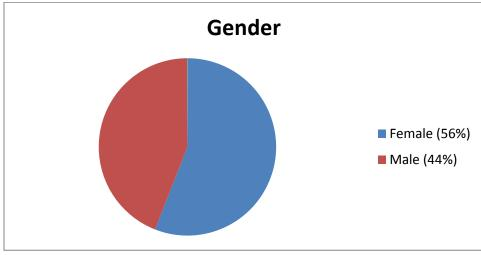
| Enrollment by Program | |
|---|-----|
| Camp Administration | 15 |
| Education | |
| MED (Curriculum & Instruction/School Admin)* | 46 |
| • EDD^ | 6 |
| Advanced Studies | 150 |
| Medical Health Science (MS in MHS)* | 58 |
| Nursing | |
| RN-to-BSN* | 65 |
| MSN* | 114 |
| Post-MSN Certificate | 6 |
| DNP* | 44 |
| Occupational Therapy | |
| MSOT | 46 |
| • OTD* | 33 |
| Osteopathic Medicine* | 585 |
| Physical Therapy (DPT)* | 122 |
| Physician Assistant* (MPAS) | 195 |
| * Drogram regized an increase in anrollment over prior year | |

* Program realized an increase in enrollment over prior year

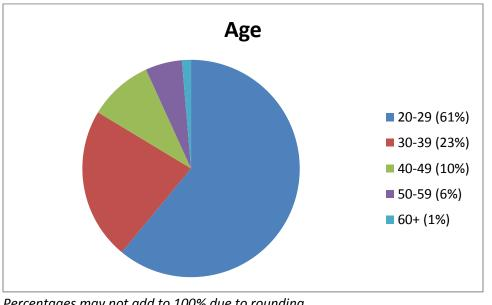
^ New program started in July, 2018



IPEDS classifications used. Percentages may not add to 100% due to rounding



Percentages may not add to 100% due to rounding



Percentages may not add to 100% due to rounding

| Average Age: | 31.5 |
|-------------------|------|
| Oldest Student: | 77 |
| Youngest Student: | 22 |