Total Number of Students: 1,306

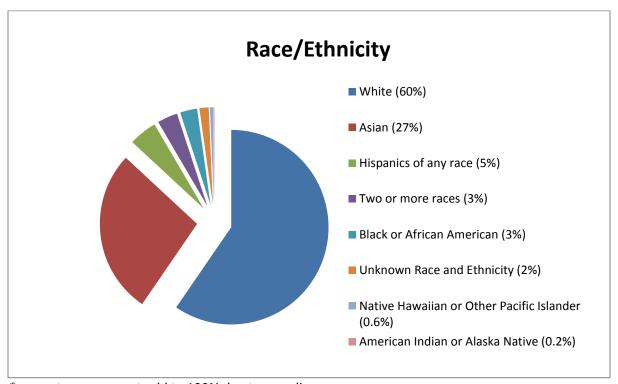
Please note that these numbers represent students enrolled from July 1, 2015 thru October 20, 2015.

Enrollment by Program

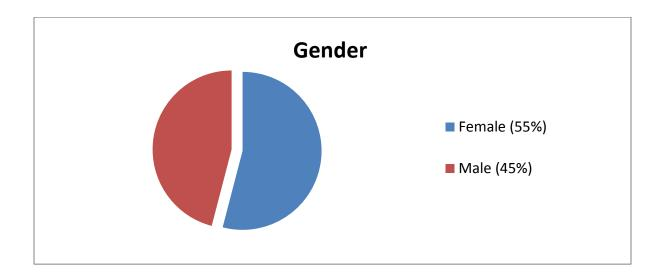
Camp Administration	33
Education	200
Degree-Seeking	61
Advanced Studies	139
Medical Health Science	29
Nursing	118
• DNP	52
• BSN	66
Occupational Therapy	72
Osteopathic Medicine	549*
Physical Therapy	124*
• DPT	123*
 Non-Matriculated^ 	1
Physician Assistant	181*
the term of the te	

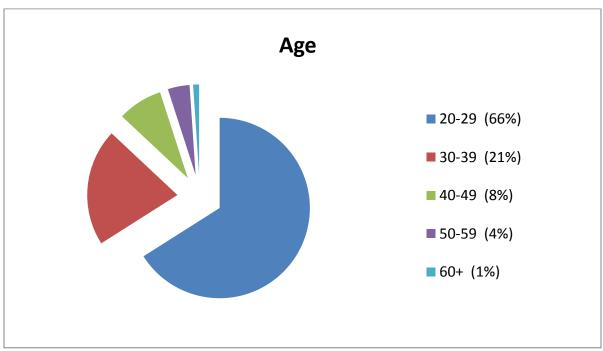
^{*}indicates that program realized an increase in enrollment over prior year

[^]indicates student not in degree program authorized to attend a course



^{*}percentages may not add to 100% due to rounding





*percentages may not add to 100% due to rounding

Average Age: 30.3 Oldest Student: 67

Youngest Student: 20 (2 students)