Total Number of Students: 1,530

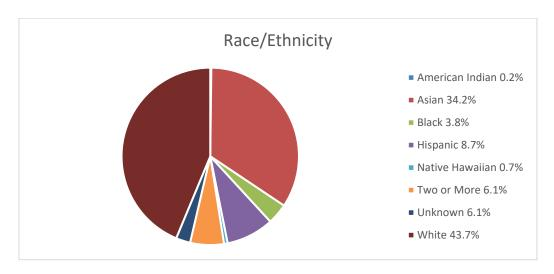
Please note that these numbers represent students enrolled as of November 5, 2019.

Enrollment by Program

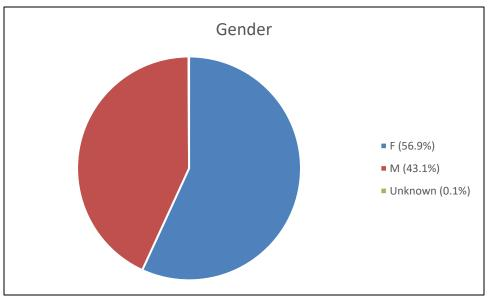
Enrollment by Program	
Education	
MED (Curriculum & Instruction/School Admin)	46
• EDD^*	11
 Advanced Studies* 	132
Medical Health Science (MS in MHS)*	66
Nursing	
RN-to-BSN*	66
• MSN*	121
Post-MSN Certificate	6
• DNP	41
Occupational Therapy	
• MSOT	17
• OTD*	63
Osteopathic Medicine*	631
^Includes 7 students in DO/MPH program	
Physical Therapy (DPT)	121
Physician Assistant* (MPAS)	209

^{*} Program realized an increase in enrollment over prior year

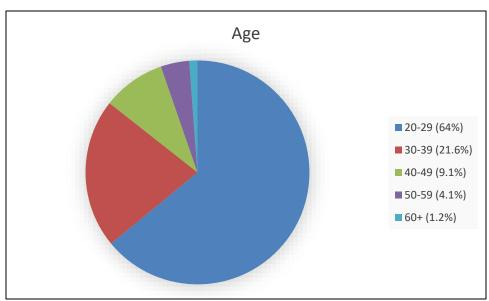
[^] New program started in July, 2018



IPEDS classifications used. Percentages may not add to 100% due to rounding



Percentages may not add to 100% due to rounding



Percentages may not add to 100% due to rounding

Average Age: 30.7 Oldest Student: 77 Youngest Student: 21